

MP5 A4 - MP5 A5
ELECTRIC AIRSOFT / cal. 6 mm

UMAREX HOLDS THE WORLDWIDE EXCLUSIVE HK-TRADEMARK AND EXTERIOR DESIGN COPY LICENSE FOR USE WITH THIS PRODUCT, GRANTED BY HK, INC., U.S.A.



A WARNING: NOT A TOY. ADULT SUPERVISION IS REQUIRED. MISUSE MAY CAUSE SERIOUS INJURY, ESPECIALLY TO THE EYE. EYE PROTECTION DESIGNED FOR AIRSOFT GUNS MUST BE WORN BY THE USER AND ANY PERSON WITHIN RANGE. READ THIS OWNER'S MANUAL BEFORE USING. MAY BE DANGEROUS UP TO 220 YARDS (200 METERS).





DESCRIPTION



OPERATION



CARE



SAFETY INSTRUCTIONS



Manual de instrucciones 18 - 25

SAFE GUN HANDLING

You should be fully familiar with the proper and safe handling of your airsoft gun. The basic principles of gun safety require you to always apply the following rules when handling an airsoft gun.

- Always handle any gun as if it were loaded.
- Always put the safety of the gun "ON SAFE" when loading it so that there can be no risk of an unintentional discharge.
- Always keep your finger off the trigger and out of the trigger guard until ready to shoot.
- Only use the kind of projectiles specified for your gun.
- Always keep the muzzle pointed in a safe direction.
- · Never transport a loaded gun. Only load your gun when you intend to fire it.
- Avoid ricochets. Never fire at smooth, hard surfaces or water.
- Before you discharge your gun, make sure that the target and surrounding area are safe.
- Make sure that you always have full control over the muzzle of your gun, even if you stumble or fall down.
- You and others within the gun's range should always wear eye protection designed for airsoft guns to protect your eyes.
- Safety shooting glasses should always be worn when firing any gun. Shooting glasses must be worn over normal reading glasses.
- Always store your gun in a safe place and in unloaded condition. Unauthorized persons (persons
 not familiar with the use of guns, children and minors) must not have access to it, ammunition is
 to be kept in a separate place.
- The gun together with its operating instructions may only be handed over to persons who have reached the age of 18 (or older) and who are fully familiar with the handling of it.
- reached the age of 18 (or older) and who are tully familiar with the handling of it.
 Modifications or repairs of guns should only be performed by an authorized Umarex USA dunsmith.
- Never leave a loaded gun unattended.
- Only unloaded guns are to be handed over to another person.
- Make sure the gun is unloaded when getting it from storage or from another person.
- Never point the air soft gun at anything you do not intend to shoot.
- Always keep the gun on SAFE until ready to shoot.
- Do not shoot at hard surfaces or at the surface of water: the plastic BBs may bounce off or
 ricochet and hit someone or something you had not intended to hit. If the plastic BBs should
 happen to hit a hard surface, DO NOT reuse those plastic BBs because they could cause possible
 damage to your air soft gun.
- Replace the backstop if it becomes worn. Place the backstop in a location that will be safe should the backstop fail.





Retractable stock

Hi-Cap

Magazine





CAUTION

Buyer should be at least 18 years of age to purchase this airsoft gun.

Carefully read and understand these instructions before using this airsoft gun. Buyer and user have the duty to obey all laws regarding the purchase, use and ownership of this

WARNING: DO NOT BRANDISH OR DISPLAY THIS AIRSOFT GUN IN PU-BLIC - IT MAY CONFUSE PEOPLE AND MAY BE A CRIME. POLICE AND OTHERS MAY THINK THIS AIRGUN IS A FIREARM. DO NOT CHANGE THE COLORATION AND MARKINGS TO MAKE IT LOOK MORE LIKE A FIREARM. THAT IS DANGEROUS AND MAY BE A CRIME.

A WARNING: NEVER ASSUME THAT BECAUSE THE AIRSOFT GUN NO. LONGER FIRES A BB AND/OR THE MAGAZINE IS REMOVED FROM THE GRIP FRA-ME THAT A PLASTIC BB IS NOT LODGED IN THE BARREL. ALWAYS TREAT THE AIRSOFT GUN AS THOUGH IT IS LOADED AND WITH THE SAME RESPECT YOU WOULD A FIREARM.

WARNING: NEVER LEAVE A COCKED OR LOADED AIRSOFT GUN UNAT-TENDED! YOU SHOULD STORE THIS GUN IN UNLOADED AND DECOCKED CONDITI-ON. PUT THE SAFETY "ON SAFE" AND MAKE CAREFULLY SURE THAT THE BARREL IS CLEAR. KEEP THE GUN AWAY FROM CHILDREN AND PERSONS NOT SKILLED IN THE USE OF ARMS. KEEP GUN AND PROJECTILES SEPARATE FROM EACH OTHER SO THAT UNAUTHORIZED PERSONS HAVE NO ACCESS TO IT.

TECHNICAL DATA

Electric Airsoft System: Caliber/Ammo: cal. 6 mm BB Energy: > 1,0 JOULE

350 fps (110 m/s) with 0,20 g BB Velocity

9.2 in. (234 mm) Barrel length:

2279010 - A4 2279015 - A5 Item no. 27.9 in. (710 mm) 21.7 in. (550 mm) Length: Weight: 5.4 lbs (2450 g) 5.6 lbs (2550 g)

Magazine capacity: 200 BBs Dangerous area up to: 220 yds (200 m)





Cocking lever



3





SAFETY



Muzzle

INSERTING RECHARGEABLE BATTERY + FUSE MP5 A4

Magazine Releas


A WARNING: You should make it a habit to leave the safety ALWAYS IN THE "ON SAFE" POSITION UNTIL YOU INTEND TO FIRE.

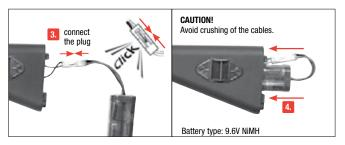



CAUTION

- Only handle the airsoft gun when it is ON SAFE.
- Always make sure that the muzzle points into a safe direction.















CAUTION

When batteries have almost lost their charge they can cause gearbox malfunctions that require repair.

Prolonged overcharging causes permanent damage the cell.

Prolonged overcharging causes permanent damage to batteries.

The battery should always be drained before charging.

There is no warrantly for batteries. Use only those batteries of min. 9.6V / 1400 mAh.

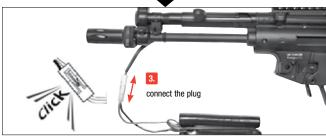



CAUTION

Please note that batteries must not be put in the household waste. Dispose of them properly, hand them in at your local shop for disposal or take them to a used battery collection location.


















LOAD THE MAGAZINE











Only use flawless high quality BBs. Never use the following BBs: • diameter larger than 6mm, • with edges, • both halves not aligned, • used, soiled.

Warranty expires if non-recommended BBs are used. It's recommended to use precision BBs from UMAREX. To ensure proper operation of the magazine, protect it from dirt and dust.





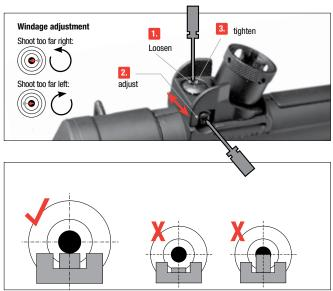
magazine release.

WARNING: USE .24 CALIBER (6 MM) PLASTIC BBS ONLY IN THIS AIR-SOFT GUN. USE OF ANY OTHER AMMUNITION CAN CAUSE INJURY TO YOU OR DAMAGE TO THE AIRSOFT GUN.











WARNING: MAKE SURE THAT THE MUZZLE OF THE GUN ALWAYS POINTS INTO A SAFE DIRECTION. NEVER AIM AT PETS OR UNSUSPECTING PERSONS. ALWAYS TREAT YOUR GUN AS IF IT WAS LOADED AND READY TO FIRE.













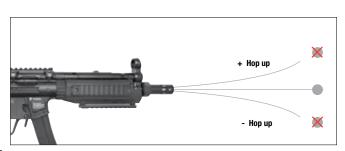
ADJUSTABLE HOP UP



CARE AND MAINTENANCE



-HOPUP



WARNING: NEVER ATTEMPT TO CLEAN THE GUN WITHOUT HAVING PUT THE SAFETY ON SAFE FIRST, REMOVE THE MAGAZINE AND THE BATTERY AND CHECK THE BARREL, IT MUST BE CLEAR.

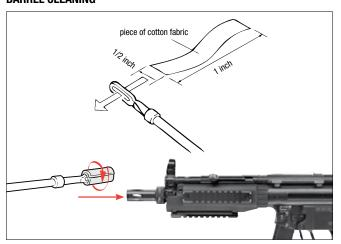
Perform routine inspections of the airsoft gun to check for proper operation.



CAUTION

- Adjust the hop up to its normal position before cleaning the airsoft gun.
 Do not force the rod into the barrel, as this could cause damage.
 Never drip silicone oil directly into the barrel.

BARREL CLEANING



Put the safety ON SAFE and remove the magazine and the battery. Prepare a thin rod with a length of approx. 16 inches. Attach a piece of cotton fabric to its end and clean the barrel with some



The exposed metal parts should be wiped clean using a slightly oiled cloth after handling to prevent rust. Use light acid free and resin free oil. RWS Spring Cylinder Oil is excellent for this.

Good care and maintenance of the gun will provide you with many years of pleasant shooting.



CAUTION

OILS THAT CONTAIN ACID OR RESIN CAN DAMAGE SEALS AND POSSIBLY THE FINISH OF THE STOCK.

WARRANTY

This product is warranted to the retail consumer for one (1) year from date of purchase against defects in material and workmanship and is not transferable.

WHAT IS COVERED Replacement parts and labor.

WHAT IS NOT COVERED Shipping charges to Umarex USA for defective product and damages caused by abuse or failure to perform normal maintenance as well as any other expense. Consequential damages, or incidental expenses, including damage to property. Some states do not allow the exclusion or limitation of incidental or consequential damages, so the above limitation or exclusion may not apply to you.

WARRANTY CLAIMS Warranty Claims and Repair for U.S. and Canadian customers only. Call Umarex USA (479)-646-4210 and ask for the Service Department. If it is determined a return is necessary, you will be issued a Return Authorization Number. Write this number boldly on the box and return the product prepaid to Umarex USA. Your name, address, phone number and a note explaining the defect found must be included in the package. A copy of the original purchase receipt must accompany the return. U.S. customers include a check made to Umarex USA in the amount of \$21.95 to cover shipping and handling.

IMPLIED WARRANTIES Any implied warranties, including the implied warranties of merchantability and fitness for a particular purpose, are limited in duration to one (1) year from date of retail purchase. Some states do not allow limitations on how long an implied warranty lasts, so the above limitations may not apply to you. To the extent any provision of this warranty is prohibited by federal, state, or municipal law which cannot be preempted, it shall not be applicable. This warranty gives you specific legal rights, and you may also have other rights which vary from state to state and country to country.

REPAIR

2279010

◆ LENGTH ▶

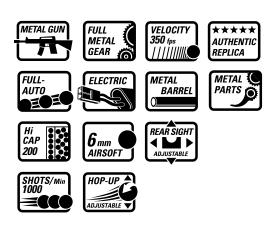
27.9 inch


♦ LENGTH ▶

WEIGHT

WEIGHT

Perform routine inspection and maintenance to check for proper function. Modification may cause a gun to malfunction and tampering with a gun may make it unsafe to use. Any change in the performance, such as lowered trigger force and shortened trigger travel, indicates possible wear and that such guns should be inspected, replaced, or properly repaired, and repairs should only be made by a qualified UMAREX service center. Check any gun that has been dropped to ensure that its function has not been affected.





Distributed by / Distribué par: **UMAREXUSA®** www.UmarexUSA.com

7700 Chad Colley Boulevard Fort Smith, AR 72916 Phone: 479-646-4210