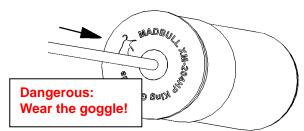
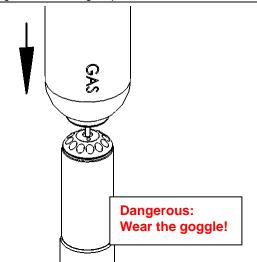


www.MadBullAirsoft.com MAD BULL XM-204HP (204 Shots) King Grenade User Manual

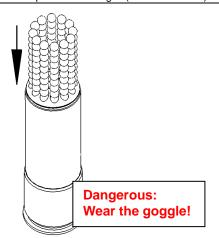
NOTE: WEAR GOGGLE ALL THE TIME!



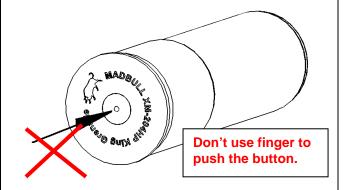
Step 01: Use a stick to push the "fire button" (Primer.) If you hear a "click' sound, it means the valve is in the off status. Remove the stick, the "button" should go back to the original position.



Step 02: Refill your grenade by gas cylinder showed as above. (head down) If there is a leaking, please repeat Step 01. NOTE: Our product is designed for low pressure use. If you use high pressure gas, it may cause leaking and damage the O-ring. If you observe the constant leaking, please contact the retailer and replace the O-ring. (Not free service)

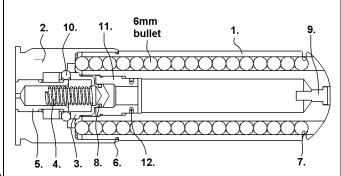


Step 03: Load 6mm B.B. bullets into 12 chambers. (17 shots per 5. Maintenance: Please use silicon oil to lubricate the components chamber. 204 shots total.) Use a stick to push B.B. bullets to the bottom. NOTE: Remember to wear goggle during the whole process. After you load the bullets, please restore the grenade carefully and avoid the impacts or it will cause damages.



Step 04: Load your grenade into your grenade launcher. Remember, don't use your finger to push the "fire button" or it will fire immediately and cause damages.

Details:



Ι.					
	1.	XM-204HP(204 shots) grenade	7.	hopup O-ring	
	2.	Shell	8.	Valve O-ring	
	3.	Valve	9.	Refill valve	
	4.	Valve spring	10.	Bearing	
	5.	Fire button (Primer)	11.	Front cover	
	6.	O-ring	12.	Front cover O-ring	
г		·			

Important Notice:

- 1. This grenade is only for Airsoft, plastic B.B. bullets. Unauthorized modified will cause damage.
- 2. You "MUST" refill the gas to check if there is a leaking first and then load the B.B. bullets. If not, the leaking gas may fire the bullets and cause the damages.
- 3. Our product is designed for low pressure use. If you use high pressure gas, it may cause leaking and damage the O-ring.
- 4. Modify is not allowed. If you find problems with your grenade, consult with your local dealers.
- 6. Only replaced with the original factory parts in order to ensure the quality and safety.

Product Advisory for ALL Airsoft related products

WARNING:

Don't change, obscure, alter, remove, or obliterate any coloration or markings on this gun. The coloration and/or marking on this product, including the blaze orange barrel tip are designed to comply with applicable state and federal law and regulations.

WARNING:

This product may be mistaken for a firearm by law enforcement officers or others. Any person who changes, alters, removes, or obliterate any coloration or markings that are required by state or federal law or regulation, in any way that makes this product look more like a firearm is guilty of a misdemeanor.

WARNING:

The open display, brandishing and/or exposing of this product in any "public place" may cause confusion and may be a crime. The term "public place" means any area opened to public, including but not limited to, streets, sidewalks, bridges, alleys, plazas, parks, driveways, front yards, parking lots, automobiles, whether moving or not, and buildings opened to the general public including those that serve food or during, or provide entertainment, and the doorways and entrances to buildings or dwellings.

WARNING:

Every person who, except in self-defense, draws or exhibits this product in a threatening manner against another in such a way as to cause a reasonable person apprehension or fear of bodily harm is guilty of a misdemeanor punishable by imprisonment in the county jail for a term of not less than 30 days.