

.455 WEBLEY

WEBLEY MKVI REVOLVER .455 USER MANUAL



# ALL MODELS

Six Shots | 6 inch Barrel | Lanyard Swivel

This Airsoft gun is recommended for use by persons 18 years of age or older. Please always use eye protection and read the instruction manual fully before use.

www.webley.co.uk

### **Warnings**

Not a toy adult supervision required misuse or careless use may cause serious injury or death. Always wear eye protection when using this airgun. This airgun is intended for use by those 18 years of age or older.



#### The basic safety rules

- 1. Treat every pistol as if it is loaded.
- Never point a pistol at anyone, or allow anyone to point a pistol at you even if you think it is not loaded.
- 3.Always carry the pistol so that the direction of the muzzle is under control, even if you stumble.
- 4.Always be sure of your target and what lies behind it, before you squeeze the trigger.
- 5. Never leave a loaded pistol unattended.
- 6.Beware of targets which tend to cause ricochets.

Keeping to these rules will ensure safe and enjoyable sport with your new air pistol.

#### THE LAW

KNOW THE LAW ON AIRGUNS AND OBEY IT. ACT RESPONSIBLY, ACT SAFELY AND ENJOY YOUR SHOOTING!

#### 4.5 mm BB version

Always use precision 4.5mm steel BBs in this airgun. Never use any damaged, tarnished or previously used BBs.

#### 6mm plastic BB version

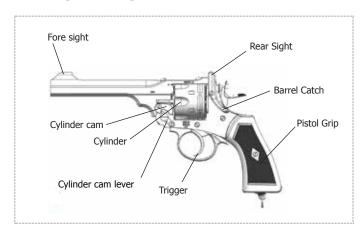
Always use quality 6mm nylon BB in this airgun Never use any damaged, tarnished or previously used BBs.

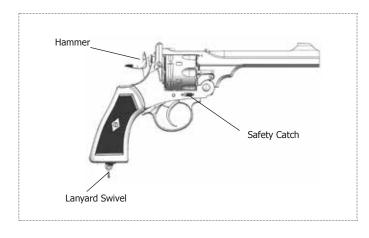
### 177 pellet version

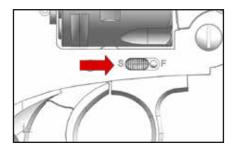
Always use quality .177 airgun pellets.

Never use any damaged, tarnished or previously used pellets

## **Know your Airgun**

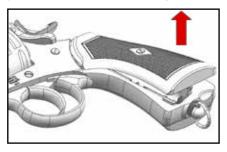




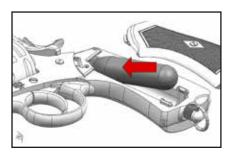


When handling the air pistol the safety catch should always be in the safe position towards the "S".

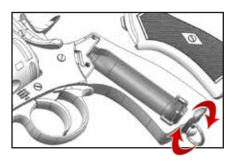
Do not attempt to pull the trigger whilst the safe is in the safe position, excessive force will damge the mechanism



To load the CO<sub>2</sub> capsule first lift the left hand pistol grip



Load the CO<sub>2</sub> capsule into the CO<sub>2</sub> compartment




Turn the lanyard swivel clockwise to charge the  $\text{CO}_2$  capsule Then replace the left hand pistol grip

Note.

When storing your pistol remove CO<sub>2</sub> capsules

#### **BB** version

#### .177 pellet version





#### BB version.

Put 6 BB's on a flat surface or preferably a pellet tin lid. Push the bullet head over the BB's until the BB's are flush with the surface of the bullet head. To facilitate performance longevity add a drop of silicon oil on 1 BB per 6 shots.

#### .177 pellet version.

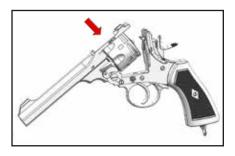
Put the .177 pellet into the rear of the cartridge until it is flush with the face of the cartridge.



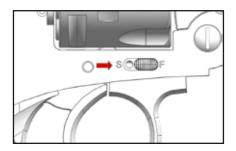
Push the barrel catch forward to open the breech



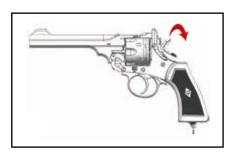
Place loaded cartridges into each chamber of the cylinder.



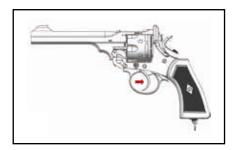
When all chambers are loaded close the barrel making sure that the barrel catch is in the fully locked position



When you are ready to fire the safety catch can be pushed into the forward (fire position) with your right forefinger



The Webley MK VI Revolver can be operated single action with the gun in the firing position, pull back the hammer using your thumb, the hammer will then lock in the rear position. The gun can now be fired with a lighter trigger pull for target shooting.

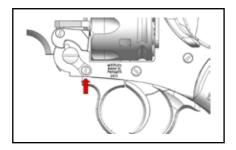


Alternatively double action for rapid fire pull back the trigger, the cylinder will rotate and the gun will fire.

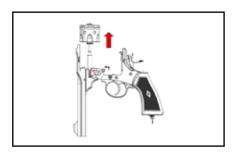


When all shots are fired the cases can be extracted by opening the barrel catch

### **Field Strip**



The revolver can field stripped by removing the screw indicated and rotating the cylinder cam lever anticlockwise, when the barrel is opened



The cylinder cam can then be rotated clockwise and the cylinder can be removed from the frame. Reassemble in the reverse order

### **Technical information**



# Webley MK VI Revolver

Produced	1915 - 1921	2014 -	2014 -	2015 -
Calibre	.455"	4.5mm	6mm	.177
Cylinder capacity	6	6	6	6
Ammunition weight	265 Grain	3.5 Grain (Steel)	0.12, 0.2 or 0.25 Grain (Plastic)	5 Grain
Energy	212 - 337 ft.lbs (287- 457 Joules)	2.1 ft.lbs (<3 Joules)	1.4 ft.lbs (<2 Joules)	2.1 ft.lbs (<3 Joules)
Weight	2.4 lbs (1.1kg)	2.4 lbs (1.1kg)	2.4 lbs (1.1kg)	2.4 lbs (1.1kg)
Length	11.25" (286mm)	11.25" (286mm)	11.25" (286mm)	11.25" (286mm)

### **Film and Game credits**

My Boy Jack	2007
Doomsday	2008
The 39 Steps	2008
Passchendaele	2009
Beneath Hill 60	2010
Dylan Dog: Dead of Night	2011
War Horse	2011
Eye of the Needle	1981
Silent Storm	2003
Call of Duty 2 "Webley"	2005
Forgotten Hope 2	2005
Bioshock	2007
Dark Sector	2008
Bioshock 2	2010
Deadfall Adventures	2013
Enemy Front	2014
The Trust That Has Burst	1982
Sahara Lambert Wilson	1983

Biggles: Adventures in Time The Lighthorsemen Balletgroof Balletgroof Balletgroof Shadow of the Wolf Cyborg Cop Legends of the Fall The City of Lost Children Devil in a Blue Dres The Time Than The Last Tain All The King's Men	1986 1987 1988 1990 1992 1993 1994 1995 1995 1999 1999
Entrapment	1999
The Trench	1999
The Last Train	1999
All The King's Men	1999
Charlotte Gray	2001
Pan's Labyrinth	2006
The Lost Patrol	1934
The Lives of a Bengal Lancer	1935
Went the Day Well?	1942
The Life and Death of Colonel Blimp	1943

Northwest Frontier	1959
Lawrence of Arabia	1962
The Longest Day	1963
Zulu	1964
Khartoum	1966
The Sons of Great Bear	1966
Too Late the Hero	1970
Zardoz	1974
The Godfather Part II	1974
The Land That Time Forgot	1975
The Wilby Conspiracy	1975
Zulu Dawn	1979
Breaker Morant	1980
Edward Woodward	1980
Gallipoli	1981

